

Taking tire machining to the next level



The Advanced Solution for Tire Machining

Whether using direct engraved moulds or model patterns – the *hyper*MILL® tire module mills tire moulds more economically than ever before. Automation, milling strategies and special functions guarantee a simplified and efficient programming process, including details such as sipe grooves and stone ejectors. Recurring machining sequences can be programmed far more quickly thanks to our feature technology. In addition optimised milling paths considerably reduce machining time.

■ Multi-Track Support: This means complete freedom: The tracks can be arbitrary in number or orientation. Furthermore, the track and segment directions are independent of each other. Both 180 degree rotated copies and mirrored copies are possible.

Flexible: You can program for each pitch (identical sections) or segment, depending on the profile and requirements. Users therefore have the option to select the most effective method for the task at hand. With hyperMILL®, we have a tool that can optimally machine tire molds. In addition, we were able to reduce programming and machining time while improving quality."

Mike Christie, VP Northeast Tire Mold Inc. Akron/Ohio

■ Automated: Combined usage of the tire clock and browser supports CAD preparation and programming almost automatically. Furthermore, hyperMILL® automatically calculates collision-free tool positions and orientations. Feature technology and macro database accelerate programming.

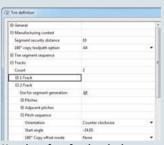
■ CAD Preparation: The tire module takes care of the entire assembly process based on pitch geometry. This includes labeling all entities and trimming all surfaces at the segment border. In addition, all entities are sorted into a layer structure, which is automatically saved to project folders.

The Tire Clock

The recurring pattern of identical tire pitches is defined within the tire clock. The CAM system uses this information to ensure efficient programming.

The user assigns the numbers of individual pitches to the machining programs for this purpose. Each pitch is programmed only once. The tool path is transformed to the corresponding position in the pitch sequence based on the pitch number.

Trimming to segment borders, sorting and linking with collision check, guarantee a safe and opimised result.



User interface for tire clock definition: Essential basis for all tire projects.




Tire clock: This clock uses the same notation as the tire industry to assign pitches and segments.



The Tire Browser simplifies the administration of all required geometries.




Creating a tire clock model includes adding a label with a pitch and sequence number.



The CAD model for each segment is automatically generated.



The tire module creates the required geometries for pitch and pitch-combination programming.



Each segment has its own stock geometry generation. The stock models are always stored in the correct project folders.

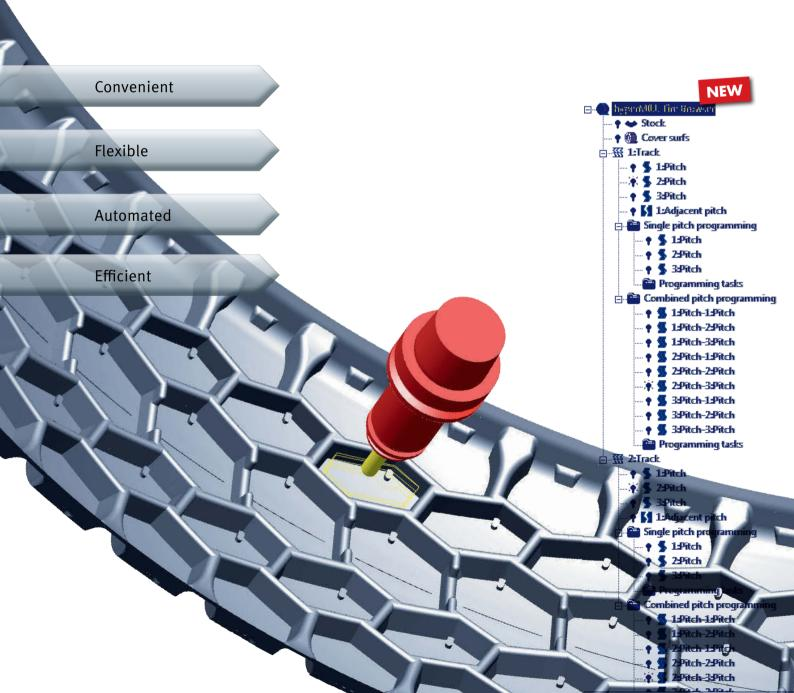


Segment toolpaths are generated using the tire clock.

Right CAM Strategies result in perfect Tire Molds


The possibilities for associative segment programming enable a quick change from one segment to another. Our users appreciate our pitch programming as it allows them to focus on programming each pitch type once. The unique combination of segment programming and pitch programming considerably reduces programming and machining time.

Intelligent feature technology now makes programming unbelievably convenient. *hyper*MILL® offers fully developed feature technology for machining work ranging from 2D up to 5-axis. Characteristic geometries can be defined as special features and it is possible to access standard machining sequences from a macro database.





Truck steel mold



Passenger aluminum mold




Passenger model pattern

integrated browser delivers an overview and is an important tool for managing the preparation and programming of tire elements, such as pitch geometry or global geometry. The browser is very convenient for automatically showing associated geometry or quickly creating and managing programming tasks.




5axis Shape Offset Cycles:

The adaptive strategy for tire mold machining. Use this function to machine curved surfaces with a consistent offset in a quick and simple manner.



5axis Shape Roughing with hyperMAXX°: 5axis trochoidalstyle machining



5axis Shape Finishing in side wall mode



5axis Shape Finishing in rest machining mode

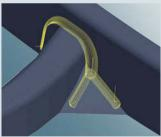


5axis Shape Finishing in bottom

General hyperMILL® strategies



3D ISO Finishing of fillets



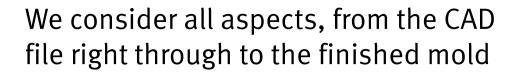
5axis Rest machining with auto



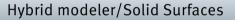
5axis Swarf machining with conical ball mill



Sipe slot machining



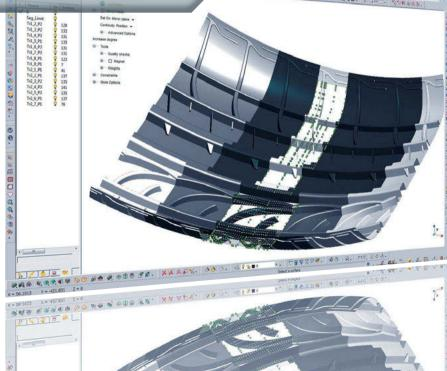
Efficient tire manufacturing requires a powerful CAD system, the right CAM strategies and a high degree of automation in one system. Our users never have to leave the programming environment as we can offer CAD preparation, programming, simulation, postprocessing and tool management within the *hyperMILL*® tire module.



Modern and intuitive User Interface

Parametric and associative

High End Surface Functions



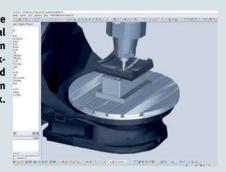


hyperMILL® tool data base ■ NC tool, tool, holder, extension ■ Cutting data for material usage

hyperMILL° is equipped with a tool database. We custom assemble tools including holders and technology data.



A comprehensive machine and material removal simulation enables reliable workspace monitoring and an advanced collision check.



hyperMILL® post-processors create NC programs that are always optimally adapted to the machine, controller and components.

24 TOOL CALL 3 Z S15915
25 CYCL DEF 10.0 ROTATION
26 CYCL DEF 10.1 ROT 0.0
27 FN 0.02-9549; XY FEED RATE
28 FN 0.01-9549; Z FEED RATE
29 FN 0.07-100000; FEED RATE RTCP G0
30 FN 0.08-50000; FEED RATE RTCP G1
31 M47
32 CALL LBL 2
33.1 M126; SHORTER PATH TRAVERSE ON
34 LA 70.1648 B84.4783 RO F MAX M3
35 L M7
36; SX START POSITION
36; CYCL DEF 7.1 DATUM SHIFT
38 CYCL DEF 7.1 VI.117.8366
39 CYCL DEF 7.1 XY 117.8366
39 CYCL DEF 7.1 XY 117.8366
30 CYCL DEF 7.1 XY 117.8367
30 CYCL DEF 7.1 XY 117.8367
31 CYCL DEF 7.1 XY 117.8367
31 CYCL DEF 7.1 XY 117.8367
32 CYCL DEF 7.1 XY 117.8367
34 CYCL DEF 7.1 XY 117.8367
35 CYCL DEF 7.1 XY 117.8367
36 CYCL DEF 7.1 XY 117.8367
37 CYCL DEF 7.1 XY 117.8367
37 CYCL DEF 7.1 XY 117.8367
38 CYCL

Side Shell Machining:

- Programming based on

- Wrap contours and tool path

2D or 3D geometry


- Complete machining:

milling and turning

- Engraving of hatches and letters



hyperMILL® supports many tool styles including conical tools and barrel cutters, for more efficient machining. The entire tool is checked for collisions against the model, ensuring high process reliability.



Argelsrieder Feld 5 • 82234 Wessling • Germany

Phone: +49 8153 933-500

E-mail: Info.Europe@openmind-tech.com Support.Europe@openmind-tech.com

OPEN MIND Technologies UK Ltd. Units 1 and 2 • Bicester Business Park

Telford Road • Bicester • Oxfordshire OX26 4LN • UK

Phone: +44 1869 290003

E-mail: Info.UK@openmind-tech.com

USA

OPEN MIND Technologies USA, Inc.

1492 Highland Avenue, Unit 3 • Needham MA 02492 • USA

Phone: +1 888 516-1232

E-mail: Info.Americas@openmind-tech.com

OPEN MIND Tecnologia Brasil LTDA Av. Andromeda, 885 SL2021 06473-000 • Alphaville Empresarial Barueri • Sao Paulo • Brasil Phone: +55 11 2424 8580

E-mail: Info.Brazil@openmind-tech.com

Asia Pacific

OPEN MIND Technologies Asia Pacific Pte. Ltd. 33 Ubi Avenue 3 #06-32 • Vertex (Tower B) Singapore 408868 • Singapore Phone: +65 6742 95-56

E-mail: Info.Asia@openmind-tech.com

China

OPEN MIND Technologies China Co. Ltd. Suite 1608 • Zhong Rong International Plaza No. 1088 South Pudong Road Shanghai 200120 • China

Phone: +86 21 588765-72

E-mail: Info.China@openmind-tech.com

OPEN MIND CADCAM Technologies India Pvt. Ltd. #369/4, 1st Floor • 2nd Cross • 1st 'B' Main Road 7th Block, Jayanagar (W) Bangalore – 560070 Karnataka • India Phone: +91 80 2676 6999

E-mail: Info.India@openmind-tech.com

OPEN MIND Technologies Japan K.K. Misumi Bldg. 3F • 1-17-18, Kichijojihigashicho Musashino-shi • Tokyo 180-0002 • Japan Phone: +81 422 23-5305

E-mail: info.jp@openmind-tech.co.jp

Taiwan

OPEN MIND Technologies Taiwan Inc. Rm. F, 4F., No.1, Yuandong Rd., Bangiao Dist.

New Taipei City 22063 • Taiwan Phone: +886 2 2957-6898

E-mail: Info.Taiwan@openmind-tech.com

OPEN MIND Technologies AG is represented worldwide with own subsidiaries and through competent partners and is a member of the Mensch und Maschine technology group, www.mum.de



We push machining to the limit